Finnish Fluid Power Association



# Sales2021Trend2022/02

FFPA, Finnish Fluid Power Association ry

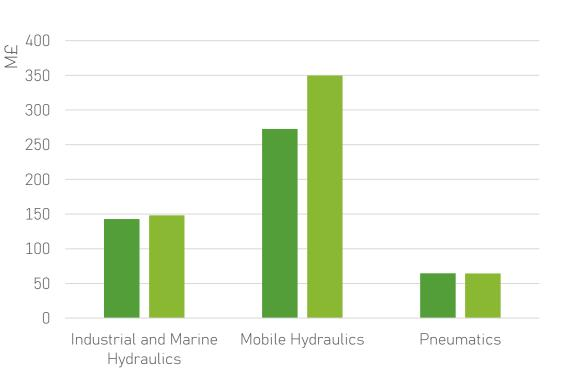
#### Sales in Finland 2021 vs 2020

- 2021 total sales ca. 580M€ (2020, 544M€)
- 2021 figures reported by 44 companies (2020, 42)
- Total +17%

Industrial and Marine Hydr. +3,7%

Mobile Hydraulics+28,3%Pneumatics±0%

- Main growth in mobile hydraulics
  - Mining and construction
  - Forestry
  - Agri

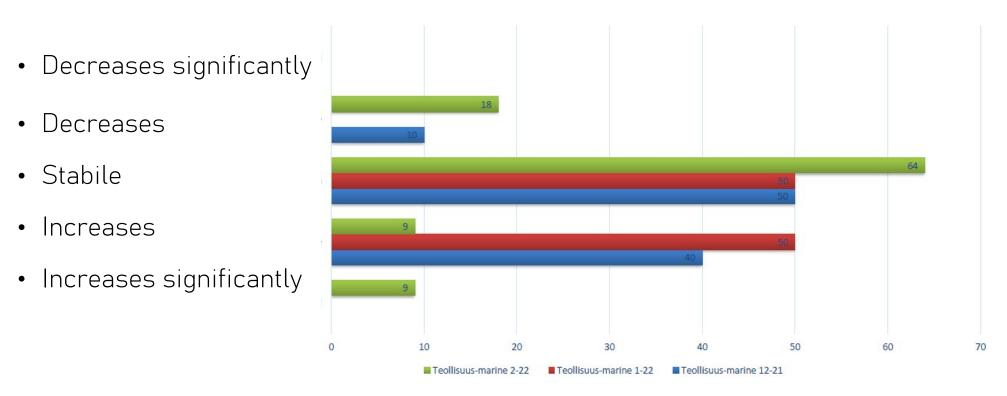


#### Sales in Finland

■ 2020 ■ 2021



## Sales Trend – 3 month forecast Industrial / Marine – hydraulics



FFPA, Finnish Fluid Power Association ry



## Sales Trend – 3–month forecast Mobile – hydraulics

Decreases significantly
Decreases
Stabile
Increases
Increases significantly
10
10
10
10
10
10
10
10
10
10
10
10
10
10
10
10
10
10
10
10
10
10
10
10
10
10
10
10
10
10
10
10
10
10
10
10
10
10
10
10
10
10
10
10
10
10
10
10
10
10
10
10
10
10
10
10
10
10
10
10
10
10
10
10
10
10
10
10
10
10
10
10
10
10
10
10
10
10
10
10
10
10
10
10
10
10
10
10
10
10
10
10
10
10
10
10
10
10
10
10
10
10
10
10
10
10
10
10
10
10
10
10
10
10
10
10
10
10
10
10
10
10
10
10
10
10
10
10
10
10
10
10
10
10
10
10
10
10
10
10
10
10
10
10
10
10
10
10
10
10
10
10
10
10
10
10
10
10
10
10

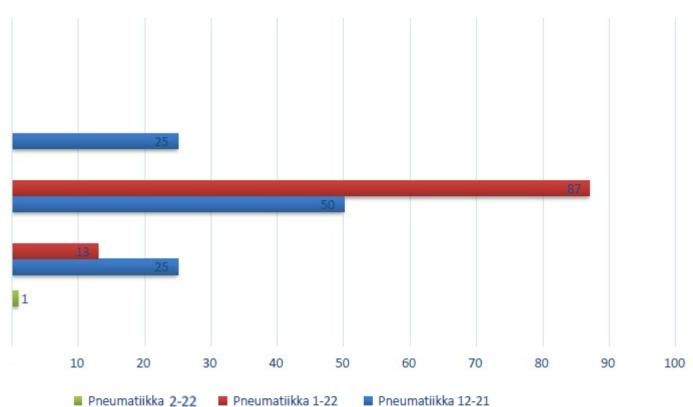
Mobile 2-22 Mobile 1-22 Mobile 12-21

70



### Sales Trend – 3–month forecast Pneumatics

- Decreases significantly
- Decreases
- Stabile
- Increases
- Increases significantly



FFPA, Finnish Fluid Power Association ry