

Germany: Economic Situation
Christian H. Kienzle
Member of the Board of the Fluid Power
Association within VDMA,
CEO of ARGO-HYTOS GMBH, Kraichtal



### The Association – the industry

- » More than 220 member companies
  - Fluid Power

Turnover: 8.5 Billion Euro

» Hydraulics:
5.6 Billion Euro

» Pneumatics: 2.9 Billion Euro

Export ratio: 61%

- The member companies represent about 85% of the German Fluid Power market
- Sealings

Turnover: 1,3 Billion Euro

» Member of CETOP, the European umbrella association for Fluid Power



- President: Stefan König, Danfoss, Germany
- General Secretariat: Fluid Power Association within VDMA, Germany
- » Member of ISC International Fluidpower Statistics Committee

/-S-CInternational Statistics Committee

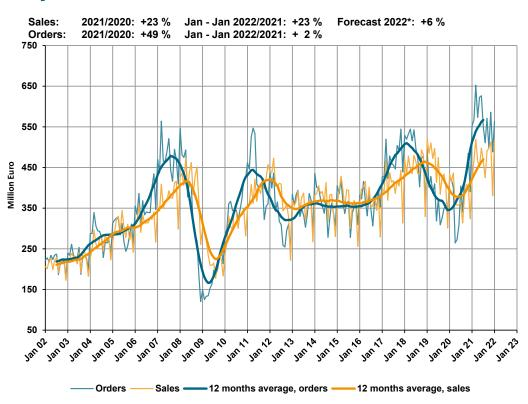
- ISC Chairman: Amadio Bolzani, Italy
- ISC Secretary: Sylvia Grohmann-Mundschenk, Germany

VDMA Fluid Power Chart 1 | 17 March 2022

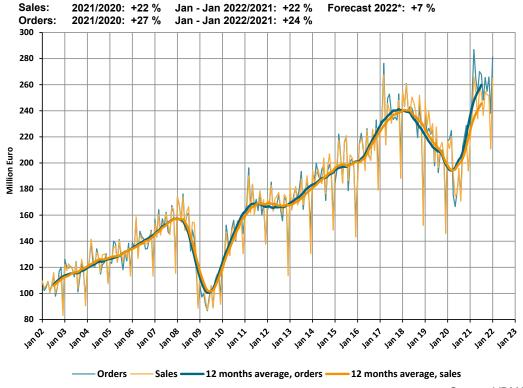
## **Hydraulics and Pneumatics Sales and Orders**



#### **Hydraulics**



#### **Pneumatics**



Source: VDMA

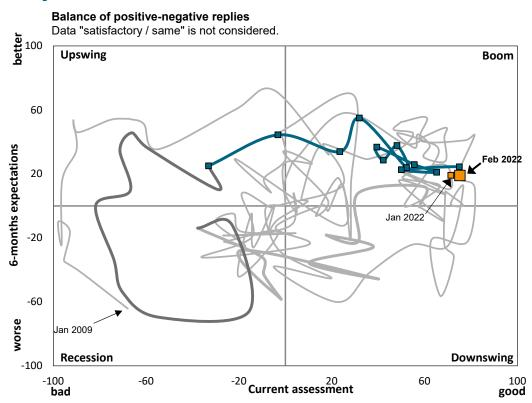
\*Forecasts from November 2021

VDMA Fluid Power Chart 2 | 17 March 2022

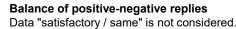
## **Ifo Business Cycle Clocks Hydraulics and Pneumatics**

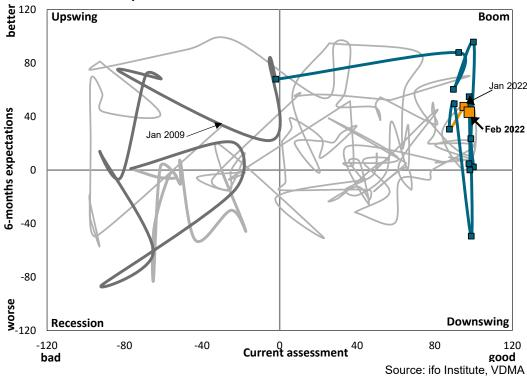


#### **Hydraulics**



#### **Pneumatics**





VDMA Fluid Power Chart 3 | 17 March 2022

## **Development in major customer industries**



Customer industries	January 2022/2021
Agricultural machinery	
Building material machines	000
Construction equipment	
Food Processing & packaging machinery	000
Machine tools	000
Materials handling technology	000
Mining equipment	
Plastics & rubber machinery	1
Printing & paper machinery	<b>⊘</b>
Process plant and equipment	000
Robotics & automation	<b>1</b>
Textile machinery	合合
Woodworking machinery	000
Mechanical engineering	<b>企</b> 企
Power Transmission	<b>企企</b>
Hydraulics	<b>A</b>
Pneumatics	<b>企企</b>

Explanation	
₩₩₩	< -30%
<b>↓</b>	-30% to -20%
•	-20% to -10%
	-10% to -2%
	-2% to +2%
<b>A</b>	+2% to +10%
•	+10% to +20%
合合	+20% to +30%
000	>+30%

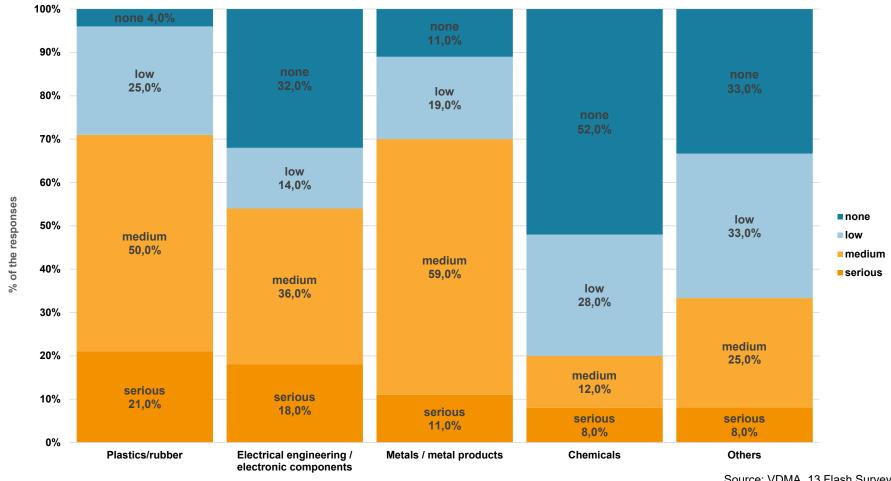


Source: VDMA

VDMA Fluid Power Chart 4 | 17 March 2022

# Fluid Power: Shortages in the supply chains





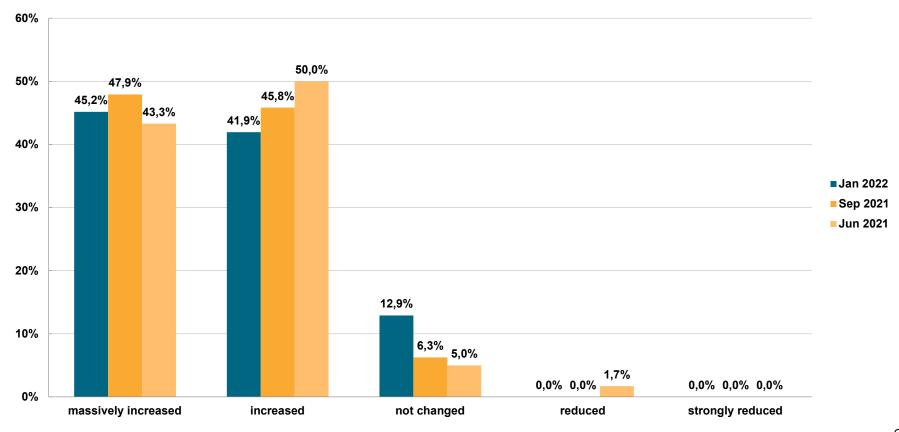
VDMA Fluid Power Chart 5 | 17 March 2022

## Fluid Power:

### **Delivery Times**

Compared to "normal", our delivery times have currently changed as follows:





Quelle: VDMA

VDMA Fluid Power Chart 6 | 17 March 2022



# See you at the Hanover Fair

in Hanover from

30 May - 02 June 2022

VDMA Fluid Power Chart 7 | 17 March 2022